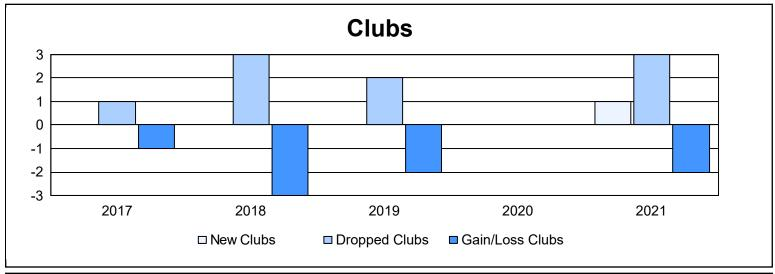
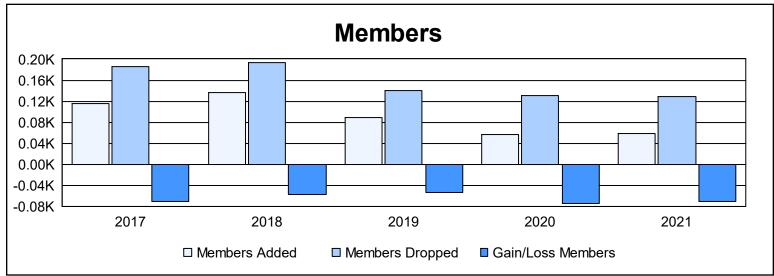
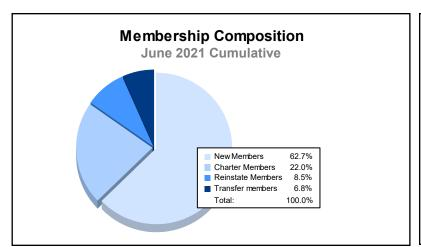
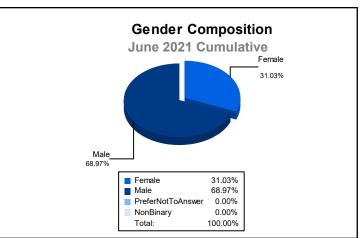
District 5 SE As of June 2021 Cumulative

Year	New Clubs	Dropped Clubs	Gain/ Loss Clubs	New Members	Charter Members	Reinstate Members	Transfer Members	Total Member Added	Total Members Dropped	Gain/ Loss Members
2016-2017	0	1	-1	103	1	5	6	115	186	-71
2017-2018	0	3	-3	124	0	2	10	136	194	-58
2018-2019	0	2	-2	78	0	8	2	88	141	-53
2019-2020	0	0	0	51	0	2	4	57	131	-74
2020-2021	1	3	-2	37	13	5	4	59	129	-70
Average	0	2	-2	79	3	4	5	91	156	-65









MBR0065 Page 2 of 2 5/10/2022 2:53:54AM